

Directions

There are many ways to use these cards to help students work on their name and their friend's names. Use the blank cards to write down student's names. I also print pictures of the students for them to sort those as well.

Ways to Play:

- I. Sort by how many letters are in each name
- 2. Sort names by how many syllables you hear in each name
- 3. Sort pictures or names by girls and boys
- 4. Sort pictures or names by hair color
- 5. Match each picture to the correct name

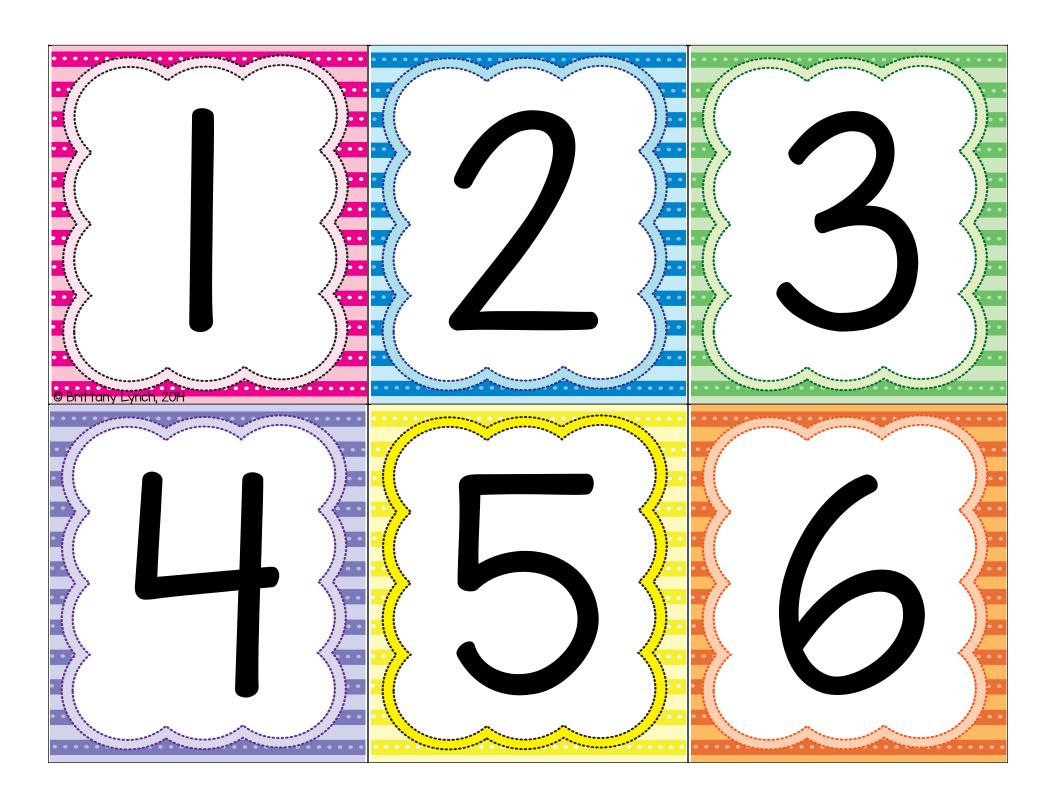
Check out this blog post for more name activities.

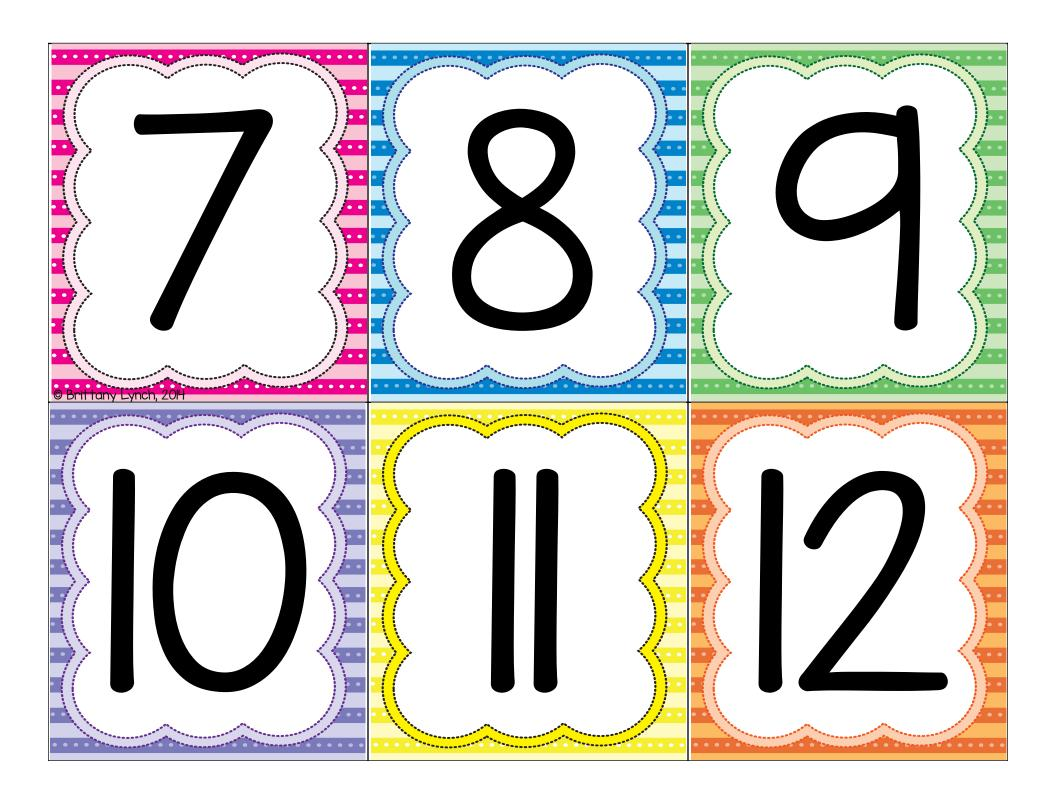



How Many Syllables


Are In Your Name?















Thank you!


Don't forget to leave feedback on this product so you can earn your TPT credits for future purchases and let other teachers know if the product is worth buying.

Click the pictures below for other great products











Connect With Me

Click any of the logos below to connect with me. Become a follower to get classroom ideas, freebies, enter giveaways, and be the first to know of any new TPT products.



TpT











Copyright

This product is for a single classroom use only. Duplication for other classrooms, co-workers, schools, or posting this on a website or blog violates copyright law. If you have any questions or suggestions for new products, please feel free to contact me at brittanylynch19@gmail.com

Thanks so much!

Brittany



Credits

Thanks to all of the amazing artists below for your digital papers, clipart, and fonts.























































