Parent Letter, Templates, Word Cards, and Printables for a complete Family unit!

Daddy

V Family TI

family

Jack

Name

Mommy

W for

My Family





Created by Karry O'Connor for Yay for Prek. This file may not be shared or distributed. Please leave feedback to earn TpT credits!



Dear Families,

We are creating family trees in our class! Please help us out by providing the names of your family members. We will use this information to label the pictures on our family trees! Please return this form by _____

Thanks for your support!

Student's Name

Family Members

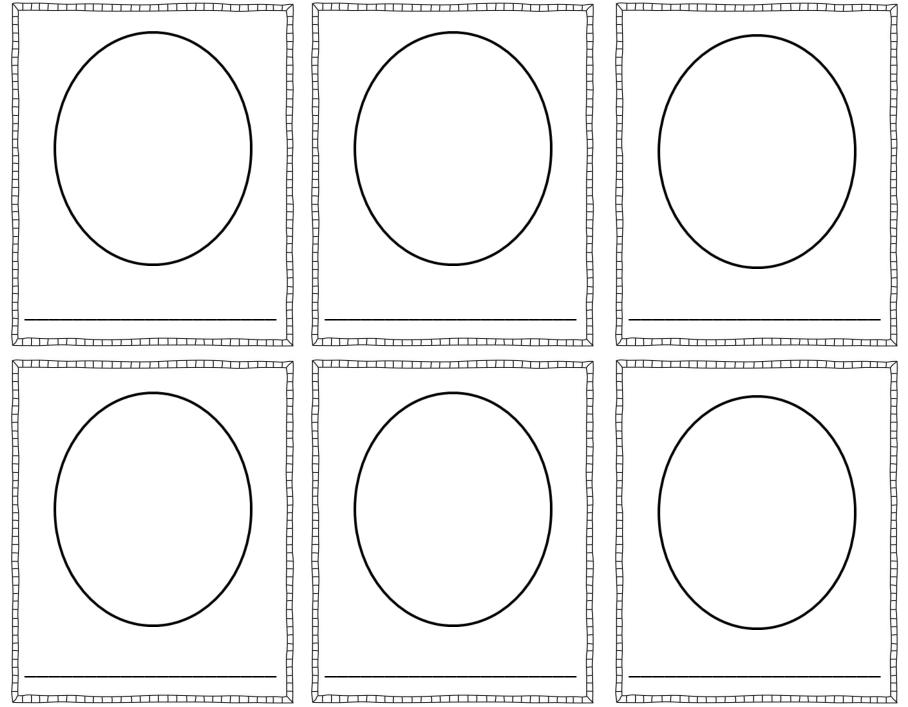
Dear Families,

We are creating family trees in our class! Please help us out by providing the names of your family members. We will use this information to label the pictures on our family trees! Please return this form by _____

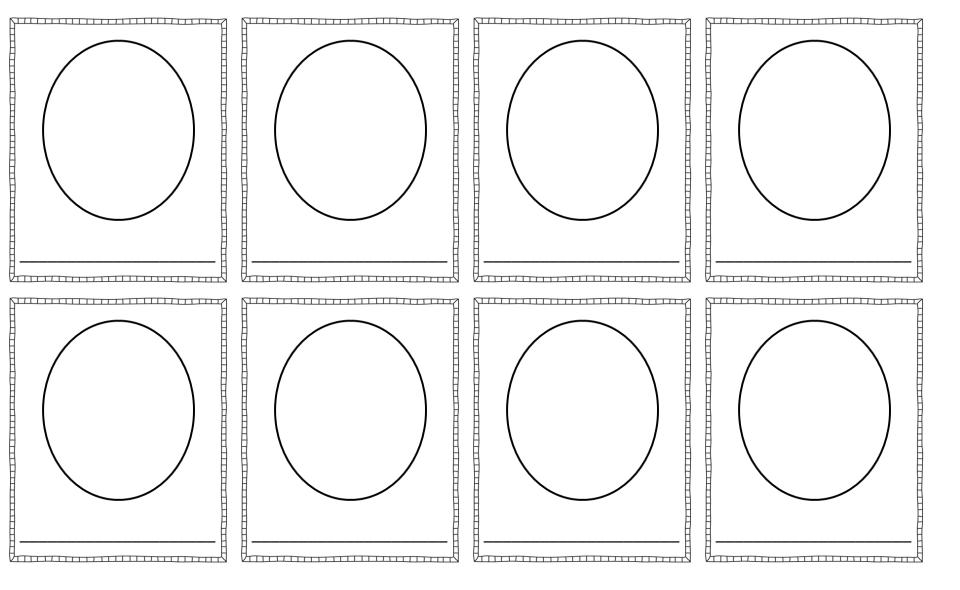
Thanks for your support!

Student's Name

Family Members




Created by: Karry O'Connor © 2015 Face Templates: Print on white paper

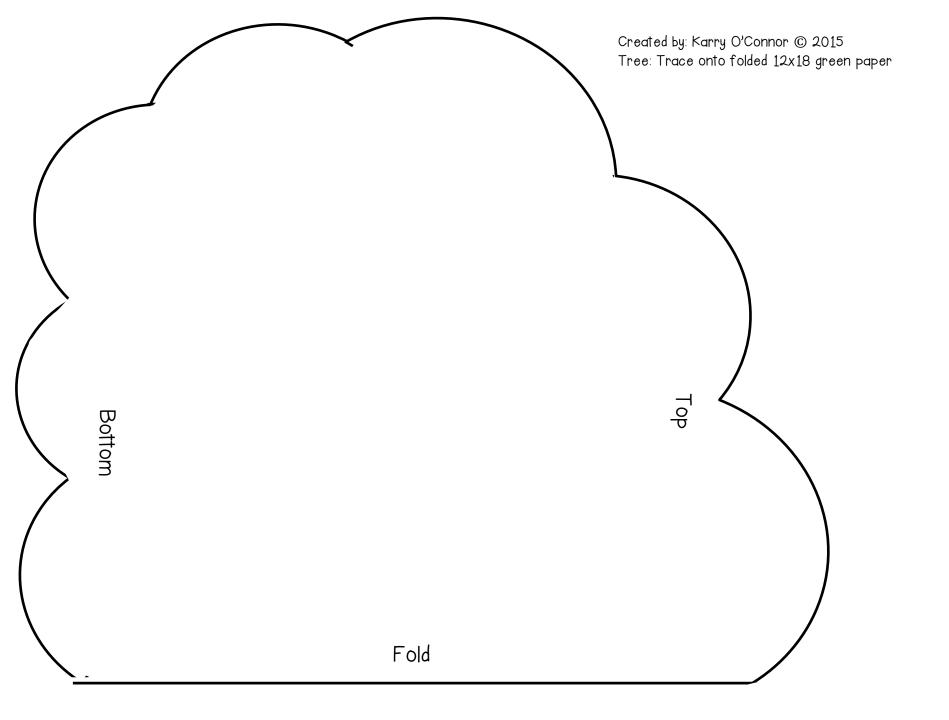


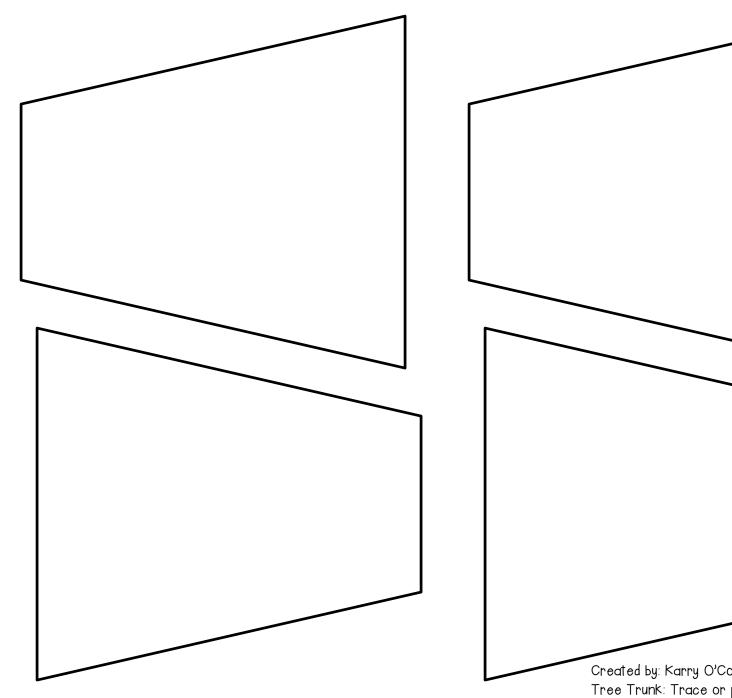
Created by: Karry O'Connor Face Templates: Print on white paper

Use this smaller option for students will 6 or more family members \odot 2015



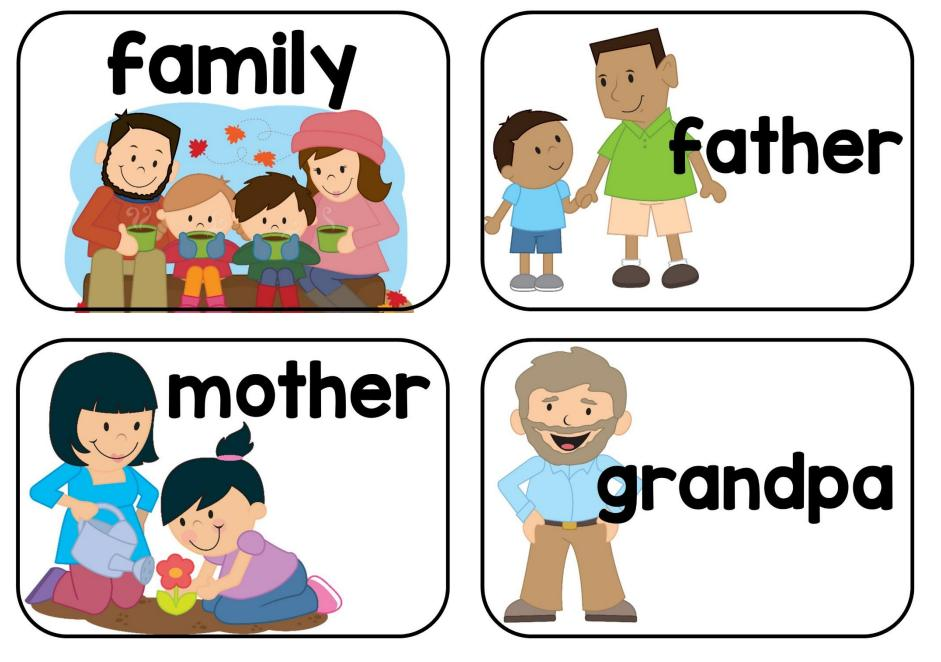







Created by: Karry O'Connor © 2015 Tree Trunk: Trace or print onto brown paper

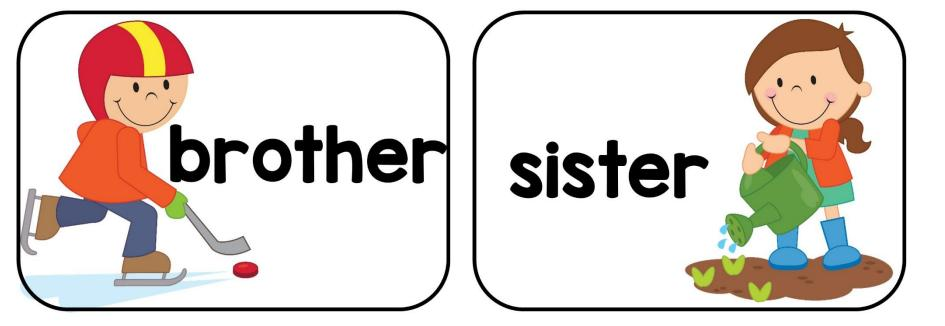
Created by: Karry O'Connor © 2015 Heart: Trace or print onto red paper



Family Cards – Use with "The Family's in the House" song or display in your writing center. © Karry O'Connor 2015



Family Cards – Use with "The Family's in the House" song or display in your writing center. © Karry O'Connor 2015





Family Cards - Use with "The Family's in the House" song or display in your writing center.

The Family's in the House

The family's in the house, the family's in the house, La la la la la la The family's in the house.

The father loves the mother, the father loves the mother, La la la la la la The father loves the mother.

The mother loves the brother, the mother loves the brother, La la la la la la The mother loves the brother.


Continue with sister, grandpa, grandma, aunt, uncle, cousin, etc.

I Love My Family sung to the type of "Are you Skeeping?"


I love my family, I love my family, Yes | do! Yes | do! Families are for hugging, Families are for kissing, They love me too, Yes they do!


There are lots of different types of families!








When I'm with my family, we like to























Families cook together.



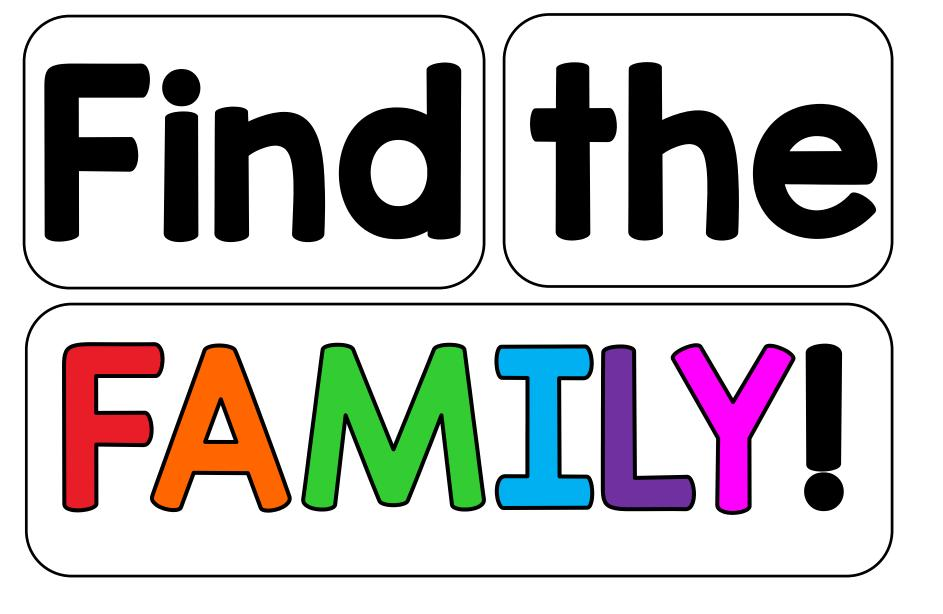
Families cook together.

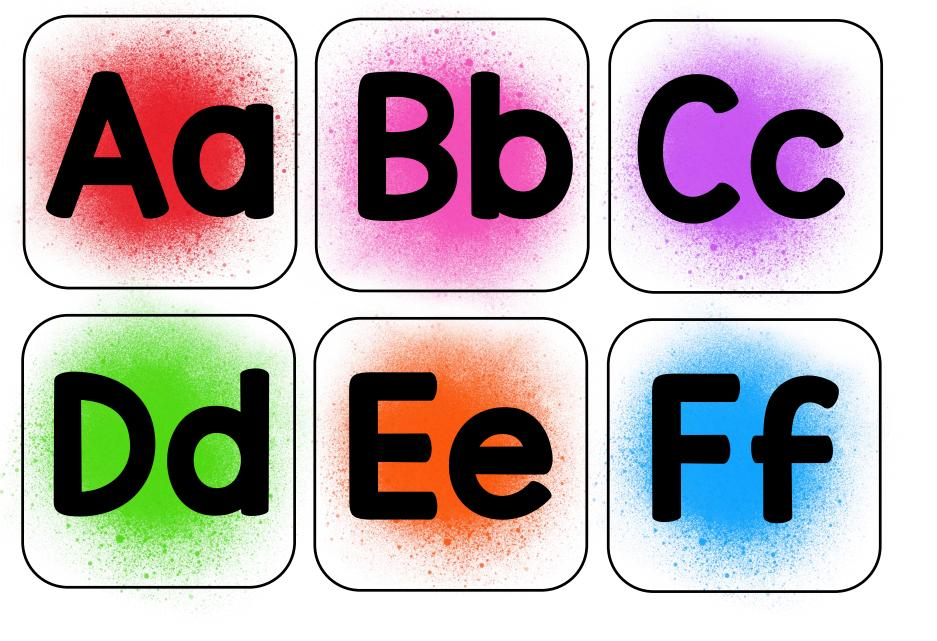





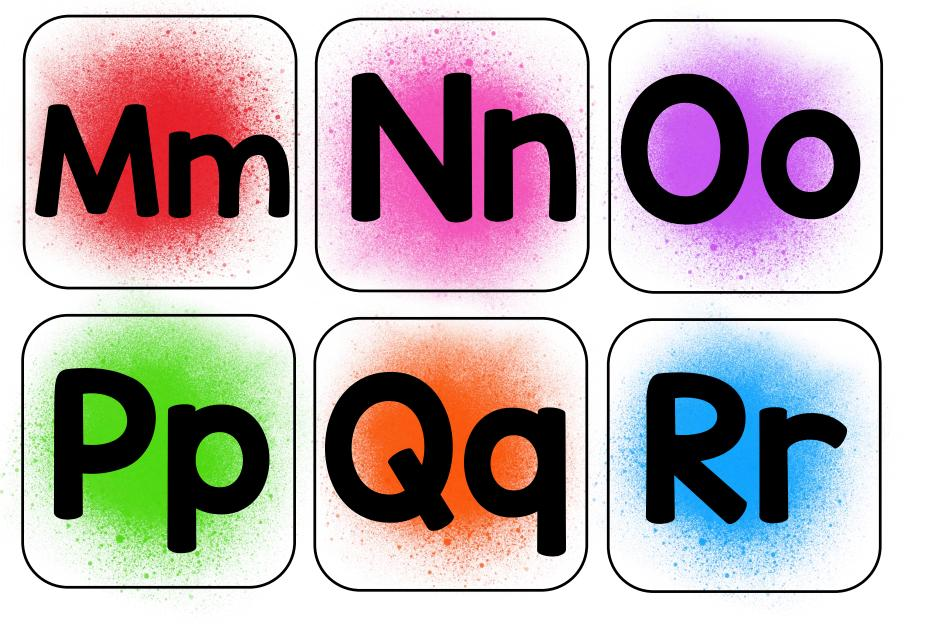


















Credits for Fonts and Graphics: Thanks to <u>Kari Bolt</u>, <u>Krista Wallden</u>, and <u>Khrys Bosland</u>

How to play "Find the Family": Print and laminate the cards. Display the alphabet cards in a pocket chart or on a table. Ask your students to close their eyes while you hide one or more of the "family" cards behind a letter. Allow your students to identify the letters one at a time until someone finds the "family" card. This activity works well as a group lesson or for alphabet review in a center!

family